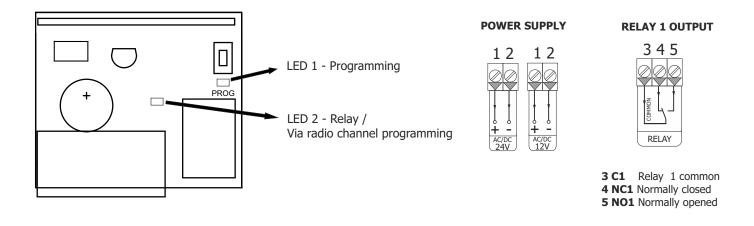
SRM MN Instruction Manual

1. APPLICATIONS

- 1 channel aereal receiver, suitable for indoor with small size.
- Activation by the function used during the code memorization.

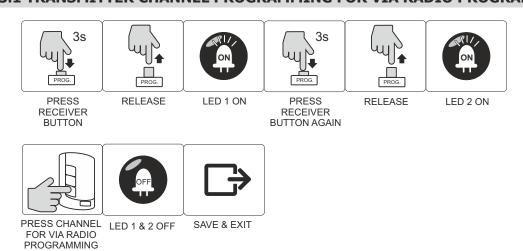
2. LED INDICATORS & CONNECTIONS



3. TRANSMITTER MANUAL PROGRAMMATION



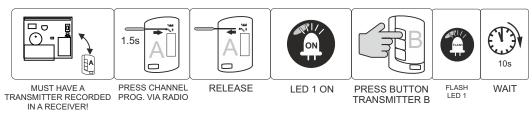
3.1 TRANSMITTER CHANNEL PROGRAMMING FOR VIA RADIO PROGRAMMING



*Note: When enter into programming of a programming via radio channel, the relay output will be active.

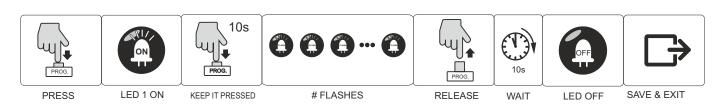


3.2 TRANSMITTER VIA RADIO PROGRAMMING

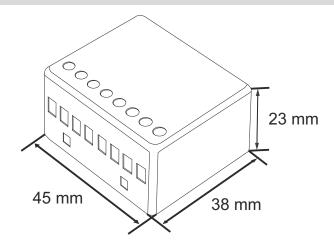




3.3 MEMORY RESET



4. MEDIDAS DE LA CAJA



TECHNICAL SPECIFICATIONS	
Power	12-24v AC/DC
Power consumption	16mA
Output	2 Relay 1A/30v
Available codes	2.097.152.281 Millions
Encryption technology	Hopping code
Key Encryption	64 bits
Detection of errors during transmission	2 CRC bits
Number of codes	255
Frecuency	433.92 or 868.35MHz
Certificates	ETS300-220/ETS300-683
Spurious emissions	< -57dBm
Sensitivity	< -104dBm
Range	60m
Temperature	0 to 70°
Antenna	17cm / 8,5cm

WARNING!!

- Equipment installation and start-up, can only be executed by qualified personal.

CE DECLARATION OF CONFORMITY
For more information visit the website www.aerf.eu



 ϵ